Arabic Seeds' mission: sowing the seeds of the Arabic fluency from early childhood!



- helping families and teachers to incorporate Arabic at home or in the classroom as a LIVING language, and to instill the love for this language through engaging resources and interactive approaches.
- teaching vocabulary and sentences related to meaningful and daily life contexts and topics.
- making learners practice the 4 interconnected language skills: listening, speaking, reading and writing.

Please read our Terms of Use & Copyrights:

- 1) You may download, print and use our resources/products/files for personal or classroom use only, not for commercial use. You may download, print and distribute them to all students in your classroom or group, all children in your home.
- 2) You may not sell any of our resources/products/files for profit or non-profit.
- 3) You may not share and email a copy to others or distribute our files by any means. **Please,** instead share the link to our website where they can download this resource.
- 4) You may not modify, alter or edit any resource/product/file in any way, shape, or form. This includes, but is not limited to, changing its original format or language, extracting text and/or images, adding, deleting or changing text.
- 5) You may not print, assemble and then sell any resource/product/file as a product/good.
- 6) You may not upload any resource/product/file to other file sharing services (i.e. 4Shared, Box, etc.) and you may not host them on any website. Please simply provide a link to our website instead.



- Thank you for valuing and respecting our work -

If you have any question or request, don't hesitate to contact us at info@arabicseeds.com

We love to see our resources in use! please tag us @arabicseeds on Facebook and Instagram.

Happy Arabic learning & teaching!

ABOUT THESE FLASHCARDS

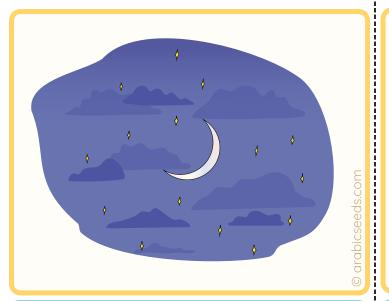
The words in the following flashcards have been selected from our Ramadan-themed story «From 0 to 10 in the month of Ramadan» available for free on our website arabicseeds.com.


We recommend that you introduce your learners to this short story, so that it gives a meaningful and enjoyable context to the words included in these flashcards. We think it is important to expose learners to the whole language and not just dry lists of words, so that they better acquire the language, live it and love it.

SUGGESTIONS OF ACTIVITIES

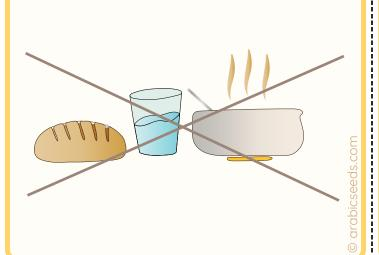
Tell the name of each flashcard and make the learner repeat after you - or make him/her read the label if he/she knows how to read - and then use the flashcards in different matching games (from easier to more challenging):


- display the flashcards in front of the learner, tell a name, he/she has to find the right card.
- the opposite: show a card, he/she has to tell the name.
- match each card with a real object or toy.
- read the related Ramadan story slowly, sentence by sentence, the child has to show the right card when he/she hears you say the key word in the sentence.
- use our related free Ramadan sentence strips to play a matching game between the labels, illustrated flashcards and the strips.





وو هـلال






صائم


<u>َ</u> ه وو





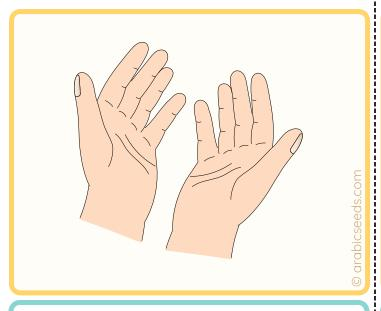
و آن





99 7 7

للاةُ ٱلتَّراويح





وعاء

زَكَاةُ ٱلْفِطْرِ

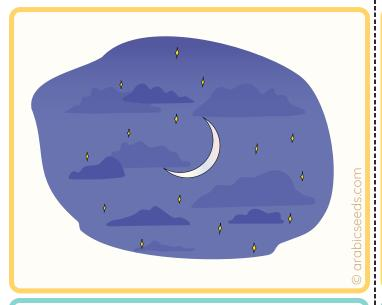



رمضان

@ arabicseeds.com

عيدُ ٱلْفِطْرِ


رَمَـضانُ






crescent 99

99 9 Jacobson Suhoor (pre-dawn meal)






مائم fasting


ر . وو اتمر date





Qur'an

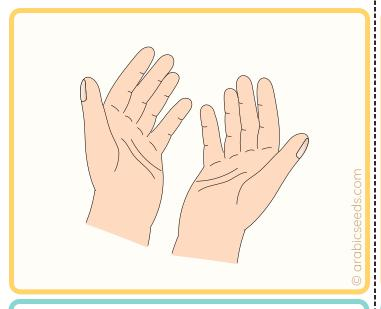




charity \$\frac{99}{4\frac{5}{2\frac}

صَلاة التراويح

Taraweeh prayer





وعاء

supplication





رمضان

عيد الفطر Eid-ul-Fi<u>t</u>r

رَمَـضانُ